# UNITED STATES PATENT AND TRADEMARK OFFICE

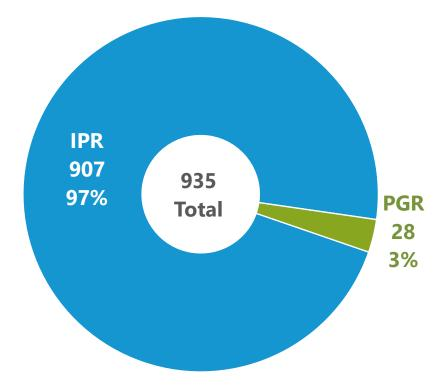


# PTAB Trial Statistics FY24 Q3 Outcome Roundup IPR, PGR

Patent Trial and Appeal Board Fiscal Year 2024 3rd Quarter



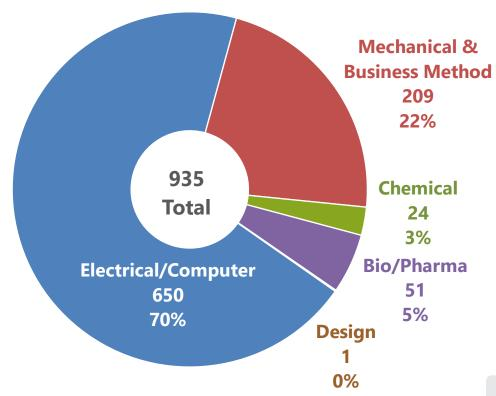
# Petitions filed by trial type







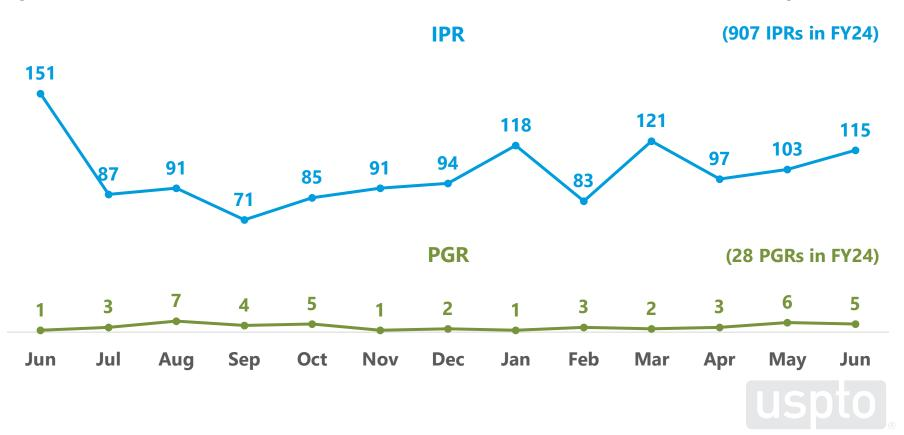
## Petitions filed by technology





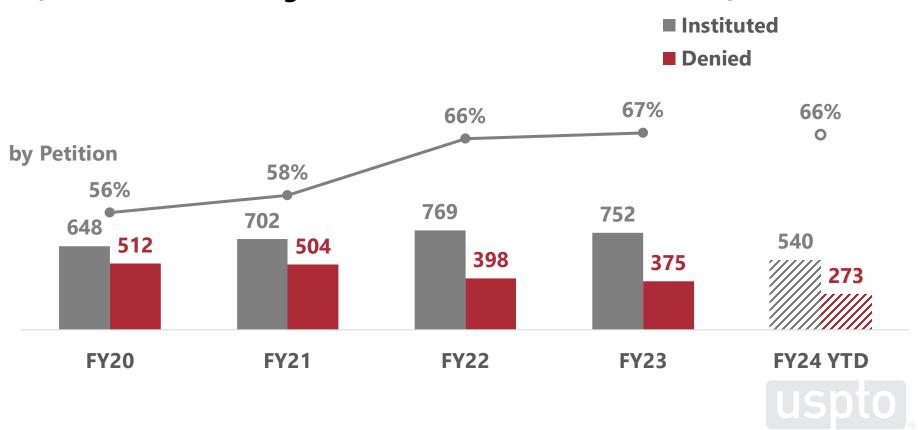
## Petitions filed by month

(June 2024 and Prior 12 Months: Jun. 1, 2023 to Jun. 30, 2024)



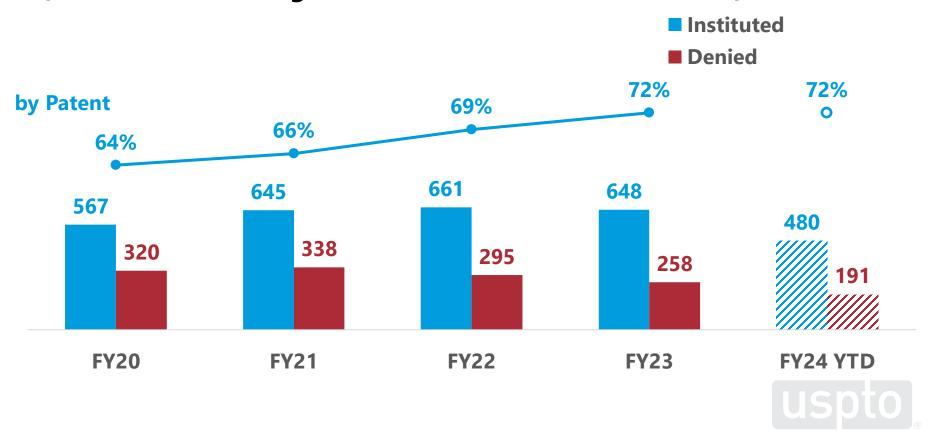
### Institution rates by petition

(FY20 to FY24 through Q3: Oct. 1, 2019 to Jun. 30, 2024)



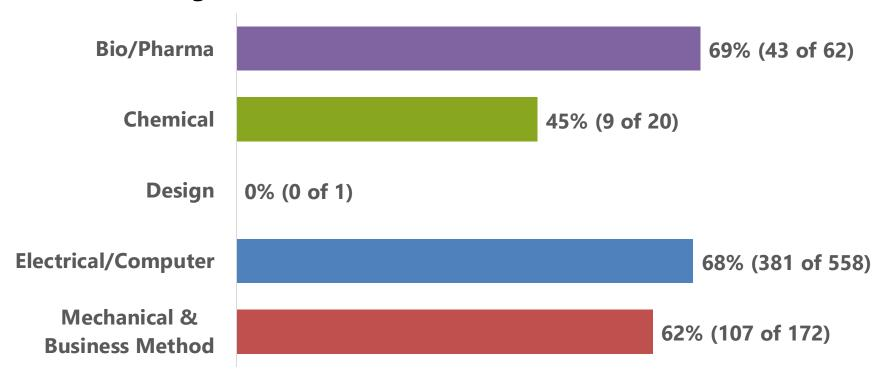
### Institution rates by patent

(FY20 to FY24 through Q3: Oct. 1, 2019 to Jun. 30, 2024)



# Institution rates by technology

(FY24 through Q3: Oct. 1, 2023 to Jun. 30, 2024)

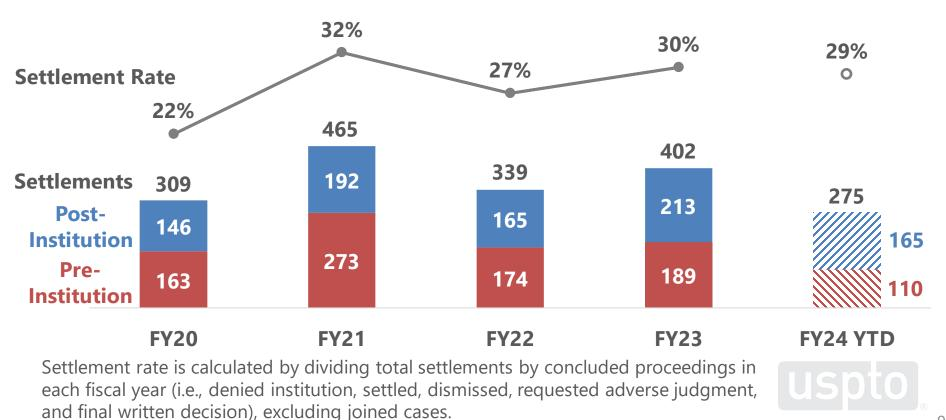


Institution rate for each technology is calculated by dividing petitions instituted by decisions on institution (i.e., petitions instituted plus petitions denied). The outcomes of decisions on institution responsive to requests for rehearing are excluded.



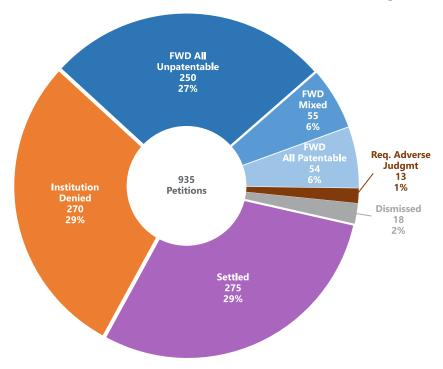
#### **Settlements**

(FY20 to FY24 through Q3: Oct. 1, 2019 to Jun. 30, 2024)



### **Outcomes by petition**

(FY24 through Q3: Oct. 1, 2023 to Jun. 30, 2024)

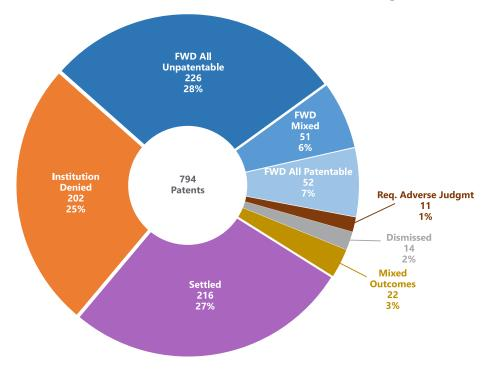


FWD patentability or unpatentability reported with respect to the claims at issue in the FWD. Joined cases are excluded.



### **Outcomes by patent**

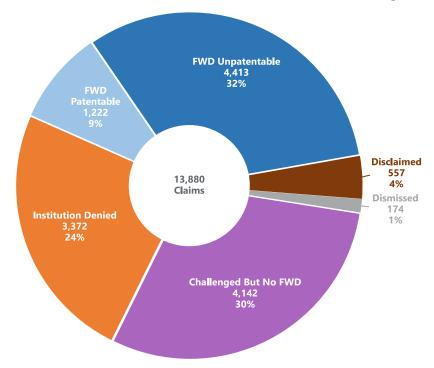
(FY24 through Q3: Oct. 1, 2023 to Jun. 30, 2024)



FWD patentability or unpatentability reported with respect to the claims at issue in the FWD. "Mixed Outcome" is shown for patents receiving more than one type of outcome from the list of: denied, settled, dismissed, and/or req. adverse judgement only. A patent is listed in a FWD category if it ever received a FWD, regardless of other outcomes.



# **Outcomes by claim challenged**





#### Claim outcomes



